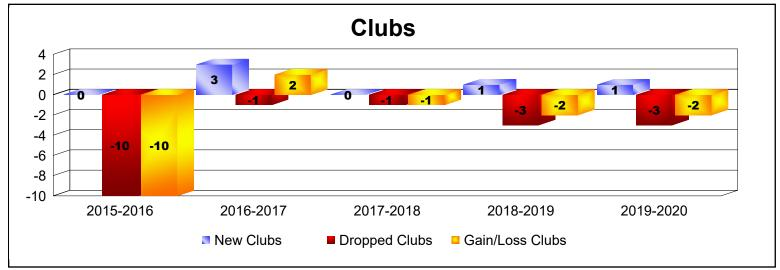
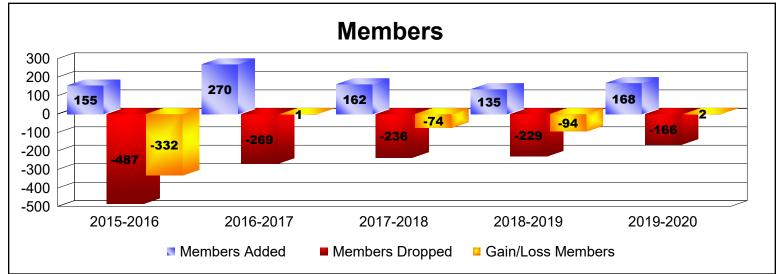
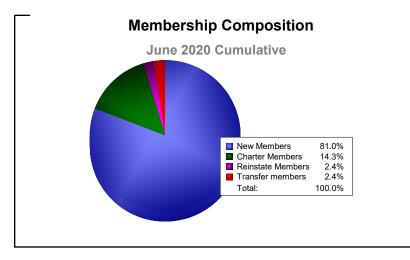
District LC 3

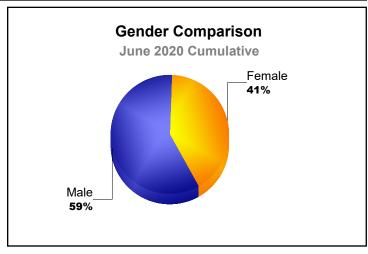
As of June 2020 Cumulative

Year	New Clubs	Dropped Clubs	Gain/ Loss Clubs	New Members	Charter Members	Reinstate Members	Transfer Members	Total Member Added	Total Members Dropped	Gain/ Loss Members
2015-2016	0	-10	-10	140	4	6	5	155	-487	-332
2016-2017	3	-1	2	169	70	25	6	270	-269	1
2017-2018	0	-1	-1	150	2	7	3	162	-236	-74
2018-2019	1	-3	-2	95	23	4	13	135	-229	-94
2019-2020	1	-3	-2	136	24	4	4	168	-166	2
Average	1	-4	-3	138	25	9	6	178	-277	-99









MBR0065 Page 1 of 1 7/7/2020 3:39:01AM